

Investment Highlights

TRAFFIC RECOVERY

- Ongoing recovery of traffic post pandemic (+9.3% vs 2021 and -2.0% vs 2019)
- YTD traffic +7.7% (-0.3% vs 2019)⁽¹⁾

SOLID CAPITAL STRUCTURE, ROBUST CASH FLOW GENERATION

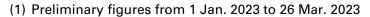
- Revenue and EBITDA both above 2019 level
- Strong FCF generation in 2022
- Conservative financial policy committed to maintain Investment Grade
- Sustainable dividend distribution
- c.5.0bn liquidity reserve to support the investment plan

DRIVING THE TRANSITION TOWARDS THE INFRASTRUCTURE OF THE FUTURE

- Net Zero strategy (ambition 1.5° compared to pre-industrial levels)
- Formalised commitment to a decarbonization path, according to standards validated by SBTi











Key 2022 Achievements



- 37,500 inspections on the network
- €1.8bn for the network development and modernization
- Widening opened to traffic (3 lanes):
 - 17.5km between Barberino and Florence North

autostrade per l'italia

 Additional 1.7km between Florence South and Incisa



- Net Zero targets certified by SBTi
 - -68% reduction in total Scope 1 and 2 GHG emissions vs 2019 by 2030
 - 52% reduction in the intensity of Scope 3 emissions for every €1m invested in modernisation of the network by 2030




- Digitalization: 100% of bridges, viaducts, overpasses and infrastructures (span <10m) covered by the new digital system ARGO
- Smart Road: 52km in operation (V2I)
- Electrification: 56 services areas served by ultrafast charging points (March 2023)

2022 Traffic Performance

- Ongoing recovery of traffic post pandemic
- 2023 YTD traffic +7.7% vs 2022 (-0.3% vs 2019)⁽¹⁾





Traffic
by month ⁽³⁾

	Jan	Feb	Mar	Apr	May	Jun	Jul	Aug	Sep	Oct	Nov	Dec	FY 2022
% change vs 2021	36.9%	18.9%	37.1%	45.3%	11.0%	6.7%	0.8%	-2.9%	-1.1%	-0.7%	0.9%	3.3%	9.4%
% change vs 2019	-10.4%	-3.5%	-8.6%	-5.5%	1.6%	-0.7%	1.1%	0.7%	0.7%	-0.8%	-0.1%	-0.3%	-1.9%

⁽¹⁾ Preliminary figures from 1/1/2023 to 26/3/2023

⁽³⁾ Autostrade per l'Italia network only

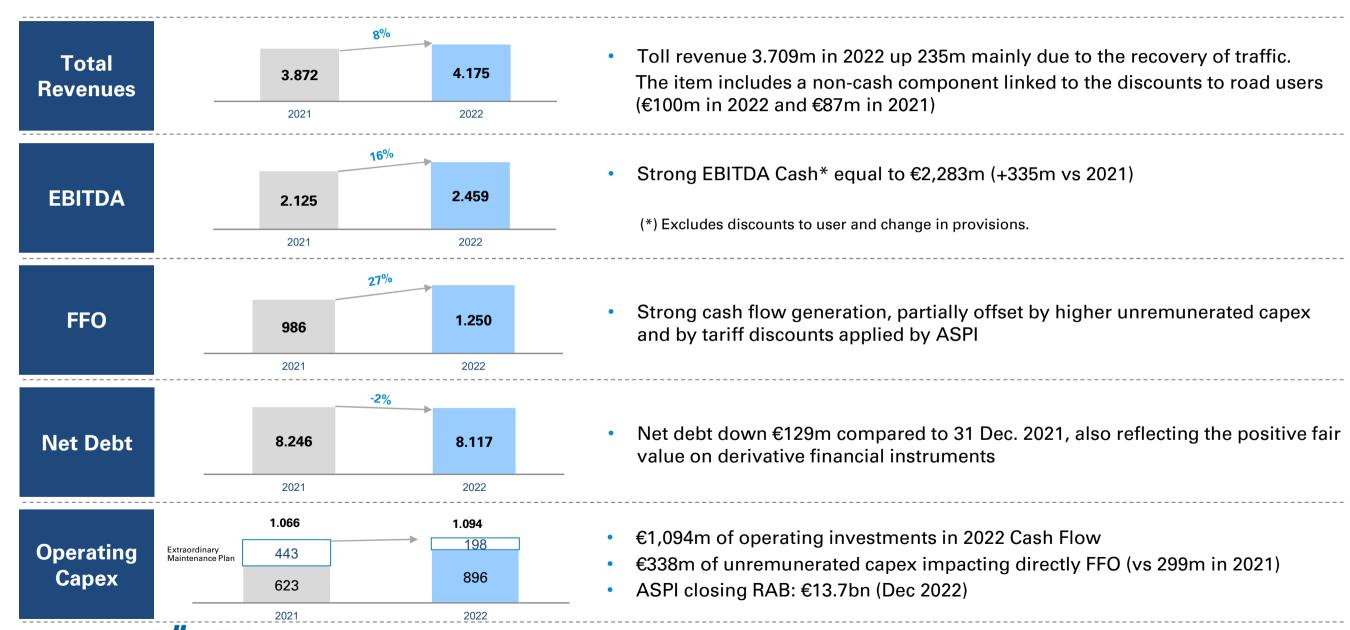


3

⁽²⁾ Group data, excluding Autostrade Meridionali whose concession was transferred to the incoming operator on 1 April 2022

2022 Highlights

(Consolidated figures, €m)

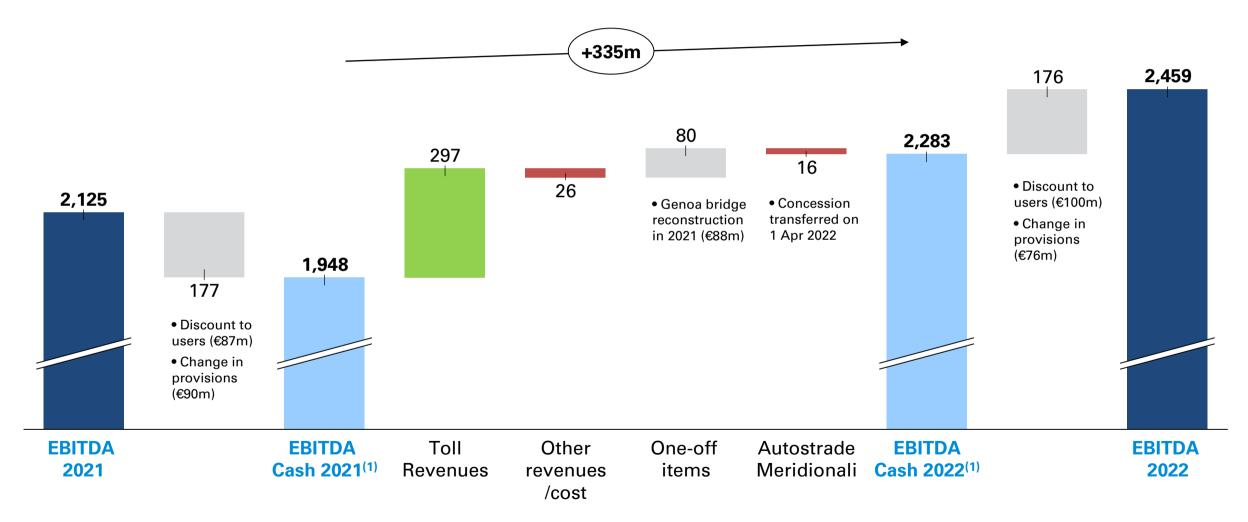


autostrade per l'italia 2022 Results 28 March 2023 4

EBITDA Growth

(Consolidated figures, €m)

Strong EBITDA growth vs 2021 mainly driven by growth in toll revenues



(1) Cash EBITDA excludes discounts to user and change in provisions.

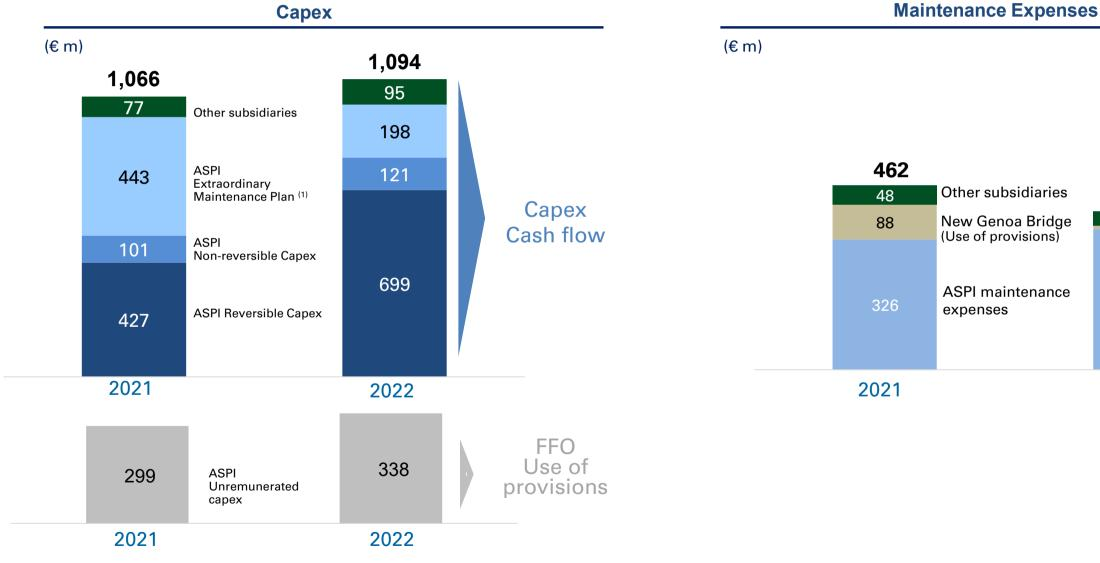
At the end of 2022 c. 1.8bn spent of the 3.4bn Settlement amount provisioned in past years.



5

Focus on Capex and Maintenance

A total €1.8bn in 2022 for the network development and modernisation



⁽¹⁾ Extraordinary Maintenance Plan is reported as capex as it is remunerated via the construction tariff **autostrade** per l'italia 2022 Results

28 March 2023

396

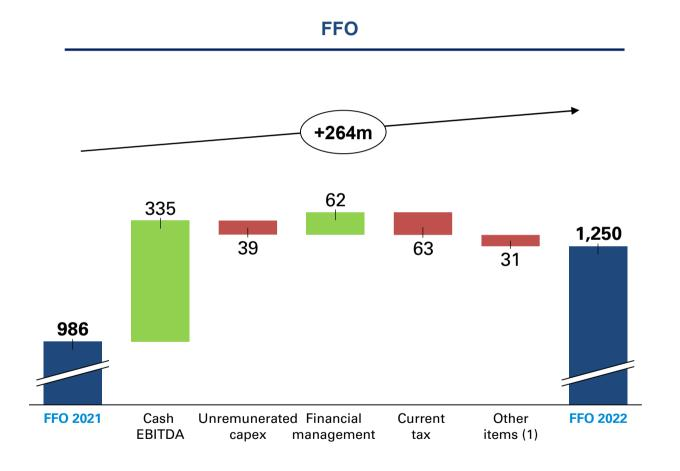
352

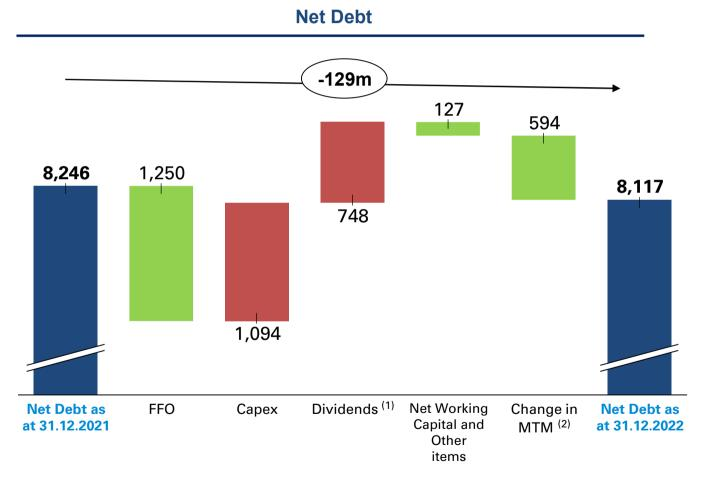
2022

FFO & Net Debt

(Consolidated figures, €m)

- Strong cash flow generation covering in full capital expenditures
- Decrease in Net Debt reflecting the positive fair value on derivative financial instruments





(1) Includes €27m due to the payment linked to settlement on alleged breaches of offenses pursuant to the Legislative Decree 231/2001.

(1) Distribution of €682m approved by the Shareholders Meeting in July 2022 and €66m distributed to third party shareholders;

7

(2) Essentially due to an increase in fair value gains on hedging derivatives.

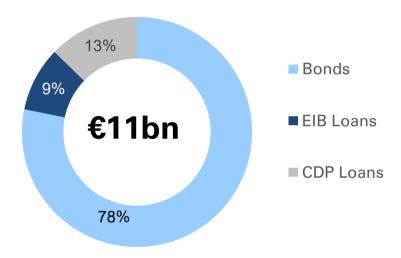


Group Debt Structure

Outstanding Debt

(as of 31 Dec-2022)

Diversified sources of funding, long dated maturities



Main debt features

Average maturity 5.1 years

Debt at fixed rate 92%

Average cost of debt 3.1%

Rating

S&P

Fitch BBB (stable)

Moody's Baa3 (stable)

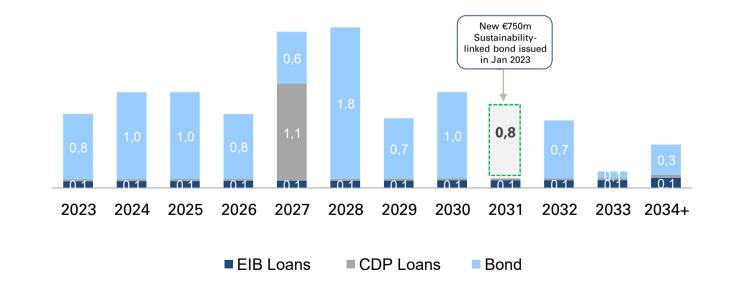
BBB- (stable)

Debt Maturity Schedule

(as of 31 Dec-2022, pro forma including the new bond issued in Jan 2023)

 Well spread-out debt maturity profile, no significant maturity peaks in a particular year

(€ bn)





Liquidity

- Conservative financial policy, securing funds in advance for capex program
- Strengthened liquidity position following signature of new bilateral credit facilities in 2023

(€m)	Amount	Maturity	Availability
Sustainability-linked RCF	750	Apr-26	Jan-26
Sustainability-linked bilateral RCF ⁽¹⁾	850	Apr-27 (4)	Jan-27 ⁽⁴⁾
Cash on hand ⁽²⁾	2,313		
Total Liquidity available as at 31.12.2022 (2)	3,913		
ASPI first Sustainability-linked bond	750		
New bilateral Sustainability Linked RCF ⁽³⁾	450	Aug-26 (4)	May-26 ⁽⁴⁾
Total available liquidity (pro-Forma)	5,113		

^{(1) 7} bilateral Revolving Credit Lines, signed between September and November 2022

⁽⁴⁾ Weighted average values considering all the credit lines.



⁽²⁾ Including positive financial position from subsidiaries and Telepass financial credit amounting to around €506m

^{(3) 4} bilateral Revolving Credit Lines, subscribed in the first months of 2023



Group Ratings

ESG Rating

Moody's | ESG

A1 60 Advanced⁽³⁾ (March 2023) ASPI is positioning in the first quartile of Moody's ESG among over 5,000 firms rated worldwide. Compared to previous assessment (Jan 2022), the Company displays an Advanced willingness and capacity to integrate ESG factors into its strategy and operations and shows an increased integration of such factors in its Risk Management.

(1) On a scale of 0/100 (Advanced / Robust / Limited / Weak)



6.2 Negligible Risk⁽²⁾
(June 22)

ASPI ranks 1st in the transport infrastructure sector and among the first twenty firms over 14,000 rated worldwide as lowest ESG risk.

ASPI received a B score by Carbon

(2) On a scale of 0/40+ (Negligible / Low / Medium / High / Severe risk)



B (1)

(December 2022)

(3) On a range of A/ D- (A score: Leadership; **B-/B score: Management**; C-/C score: Awareness; D-/D score: Disclosure).

Disclosure Project.

Credit Rating Evolution: Back to Investment Grade

S&P Global

BBB- / Stable Outlook (6 December 2022) "[...] "the company's financial policy under the new shareholders will help ASPI maintain an investment-grade stand-alone credit profile.

[...]The stable outlook reflects our expectation that the company will continue to deliver its large investment plan and maintain solid traffic levels, while dividend distributions remain in line with our forecasts."

Moody's

Baa3 / Stable Outlook

(8 November 2022)

"The rating upgrade also incorporates the improvement in ASPI's risk profile post agreement with the Italian government and removal of legacy risks related to the collapse of the Polcevera viaduct in Genoa. The change in ownership, with participation of the state-owned CDP in Moody's opinion, reduces the risk of political interference and future detrimental action by the concession grantor. "

"[...] The stable outlook reflects Moody's expectation that ASPI's financial metrics will improve over the coming years in line with the ratio guidance for the Baa3 rating level, such that FFO/debt ratio will be above 10% on a consolidated basis."

FitchRatings

BBB / Stable Outlook

"Fitch Upgrades ASPI to 'BBB' Following Clarity on Capital Structure"

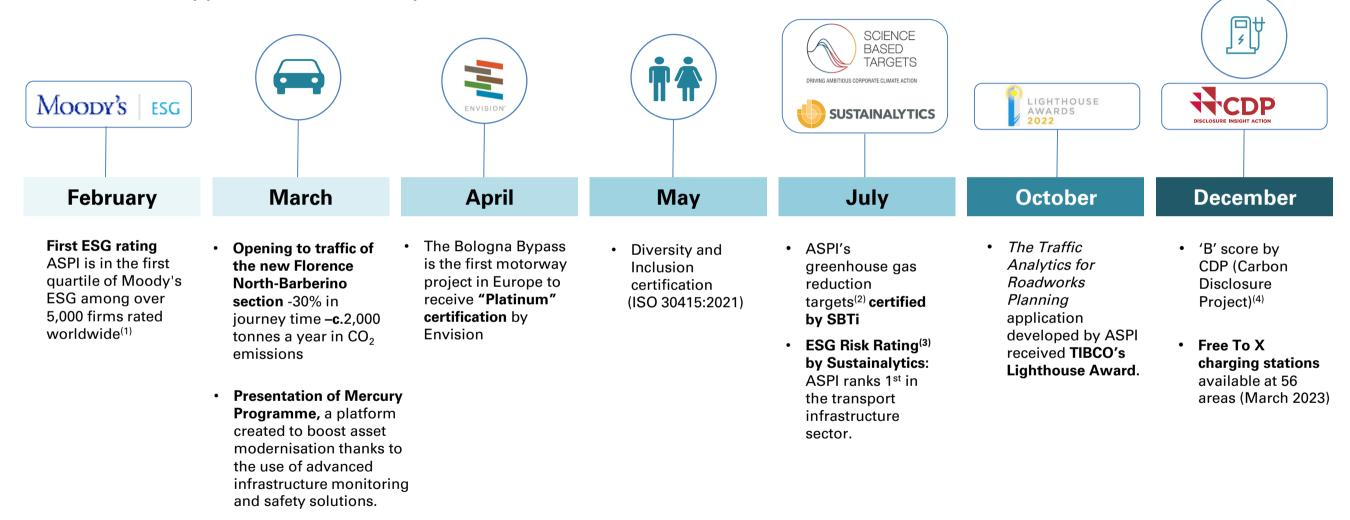
[...] The rating reflects ASPI's large, mature and strategically located network in Italy as well as its regulatory asset base (RAB)-based price-cap tariff, which provides visibility on future tariff increases. ASPI's debt structure is substantially uncovenanted and unsecured; however, refinancing risk of its non-amortising debt is mitigated by a well-diversified range of bullet maturities, demonstrated solid access to bond markets, and proactive debt management policy"



2022 Results 28 March 2023 11

Road to Sustainability

ASPI ESG approach confirmed by a number of relevant ESG Achievements in 2022



- (1) In March 2023 Moody's ESG upgraded Autostrade rating to A1 "Advanced" (score 60 on a scale of 0/100; +5 points vs previous assessment);
- (2) ASPI has committed to a 68% reduction in total Scope 1 and 2 greenhouse gas emissions vs 2019 by 2030 and a 52% reduction in the intensity of Scope 3 emissions for every €1m invested in modernisation of the network;

(3) Sustainalytics ESG Risk Rating of "Negligible" with a score of 6.2; (4) On a range of A/ D-

stostrade per l'italia 2022 Results 28 March 2023 12

Inspections Carried Out in 2022

A total of 37,500 Inspections executed

 4 Leading international specialized companies engaged

Focus on tunnels, bridges and safety barriers (c. 20,500 inspections)



595 Tunnels on the network

Base inspections
(on a quarterly basis)
+ 1 Advanced inspection

- 100% of Inspections carried out removing ceiling coverings
- 92% Inspections carried out by laserscanner georadar



1,981 Bridges and viaducts
1,799 Overpasses*

Base inspections
(on a quarterly basis)
+ 1 Advanced inspection

- 3,300 Pillars inspected
- 3,700 Cassons inspected



8,837 km Safety barriers Base inspections

- Inspections are carried out every 2 years
- c. 4,500km inspected



New digital system to monitor infrastructures



- Complete digitalization of infrastructure assets (bridges, viaducts, overpasses and infrastructures with span <10m covered)
- Database for data management, governance, and control
- APP to support field inspection, IoT sensors for monitoring infrastructures and Artificial Intelligence algorithms to analyse and recognise defects

autostrade per l'italia

2022 Results 28 March 2023 13

^{*} In addition to 611 infrastructures with span 6-10m

Electrification of the Network

 112 ultrafast charging points and 43 multi-standard fast charging points are now in operation at 56 services areas on ASPI network

Electrification Plan at Service Areas







- 100 services areas along ASPI network served with High Power Charging Stations (300kW) by summer 2023
- Average distance of 50 km
- Four to six multi-client charging points installed at each station
- Average charging time of 15-20 minutes



2022 Results 28 March 2023 14

Disclaimer

This document (the "**Document**") has been prepared up by Autostrade per l'Italia S.p.A. ("**ASPI**"), is addressed exclusively to the Recipient and shall be interpreted jointly with any verbal comments provided by ASPI.

The Document, in whole or in part, may not be delivered or otherwise disclosed or made available to third parties or reproduced without our prior authorization.

ASPI is an issuer of listed securities and, therefore, the information concerning ASPI and its financial instruments may constitute "inside information" under the Regulation EU no. 596/2014 of the European Parliament and of the Council of 16 April 2014 ("Market Abuse Regulation"); accordingly, the Recipient has to comply with the Market Abuse Regulations and its related acts, the implementing laws and regulations of the Market Abuse Regulation in the jurisdiction of incorporation and in Italy, as well as similar laws and implanting regulations in other relevant jurisdiction. In addition, to the extent the information included in the Document will be classified as "inside information" under the Market Abuse Regulation, ASPI will register the Recipient and its representatives who have access to the information in its insider list.

Information to be included in the Document has been selected within the scope and basis decided in good faith by ASPI. Such scope and basis, however, are not the only ones which might have been employed for the purpose of drawing up the Document, accordingly the use of another scope and/or basis may lead, in good faith, to analyses and assessments that differ in whole or in part from those contained herein.

Accordingly, the Document does not nor does it purport to contain all of the information that is or may be material to the Recipient.

No representation or warranty, express or implied, is or will be made on or in relation to and no responsibility or liability is or will be accepted by ASPI or by any of its officers, employees, agents or advisors (collectively, "Representatives") as to or in relation to the fairness, accuracy, completeness, exhaustiveness or correctness of the data and information contained herein at any time and any liability is therefore expressly disclaimed with reference to the data and information contained herein.

Any data on past performance, scenario analysis or back-testing contained herein is no indication as to future performance and illustrations and forward-looking statements are based upon certain hypothetical assumptions, which are speculative and may not materialize or may vary significantly from actual results.

The Document is being provided to the Recipient for information, illustration and discussion purposes only and it is purely indicative in nature.

Nothing contained herein may or might be used as a reference basis for any transaction. ASPI disclaims any direct and/or indirect liability for damages that may arise from improper use of information included in the Document.

Acceptance of delivery of this Document by the Recipient constitutes acceptance of the terms and conditions set out in this disclaimer.